Implicit transgender attitudes independently predict gender and transgender-related beliefs

Jordan R. Axt*1,2

Morgan A. Conway*3

Erin C. Westgate⁴

Nicholas R. Buttrick⁵

¹Duke University

²Project Implicit

³Walter Reed Army Institute of Research

⁴The Ohio State University

⁵University of Virginia

Word Count: 8,687 (including abstract, references, and notes)

Authors' Note: Jordan Axt and Morgan Conway contributed equally to this work. All data and study materials are available at the project page on the Open Science Framework (https://osf.io/rcgdx/). All measures, manipulations, and exclusions in the studies are disclosed. Correspondence should be sent to Jordan Axt (jra9@duke.edu).

Declaration of Conflicting Interests: This research was partly supported by Project Implicit. J. R. Axt is Director of Data and Methodology for Project Implicit, Inc., a nonprofit organization with the mission to "develop and deliver methods for investigating and applying phenomena of implicit social cognition, including especially phenomena of implicit bias based on age, race, gender, or other factors." There are no other potential conflicts of interest with respect to authorship or the publication of this article.

Abstract

Growing public awareness of issues facing the transgender community has highlighted the dearth

of measures available to predict beliefs about transgender people. Three studies introduce and

validate a novel Implicit Association Test (IAT; Greenwald, McGhee, & Schwartz, 1998)

assessing implicit attitudes towards transgender people. Study 1 (N = 259) found significant

implicit and explicit preferences for cisgender over transgender people, which correlated reliably

with transphobia and transgender-related policy support. Study 2 (N = 406) found that implicit

transgender attitudes continued to predict outcomes among participants reporting no explicit

preference for cisgender versus transgender people. Using structural equation modeling, Study 3

(N = 2276) found that implicit transgender attitudes independently predicted multiple outcomes,

including gender essentialism, contact with transgender people, and support for transgender-

related policies. We introduce a reliable measure of implicit transgender attitudes and illustrate

how such attitudes independently predict meaningful beliefs and experiences.

Word Count: 144

Keywords: Implicit attitudes, IAT, Transgender, Transphobia, policy

3

Implicit transgender attitudes independently predict gender and transgender-related beliefs

On the night of January 9th 2019, a transgender woman was harassed and assaulted in a North Carolina bathroom by two cisgender women, an altercation that follows the 2017 repeal of H.B.2, the "bathroom bill" that required people to use the restroom that matched their gender assigned at birth and was replaced with a bill preventing cities from enacting their own laws protecting transgender people (Brice-Saddler, 2019). Even though roughly half of one percent of the American adult population identifies as transgender (i.e., having a gender identity differing from the one assigned at birth), between 2-5% experience gender dysphoria (a disconnection between a person's gender identity and the identity they were assigned at birth; Gates, 2011; Van Kesteren, Gooren, & Megens, 1996) and increasing numbers of people report they know a transgender person (Halloran, 2015), transgender people continue to be victims of discrimination, including legislative efforts to restrict transgender people's public bathroom access (Associated Press, 2016) and ban transgender people from the military (Diamond, 2017).

In the present work, we explore what predicts support for these policy decisions and other transgender-related beliefs. Do people's personal feelings about transgender people relate to how likely they are to support "bathroom bans," support transgender parents ability to adopt children, or predict opposition to policies that allow transgender individuals to change their legal documentation to align with their chosen gender identity?

Explicit Attitudes towards Transgender People

Self-reported attitudes are well-known to influence policy support in other domains (Lax & Phillips 2009, Soroka & Wlezien 2010), but surprisingly little is known about people's attitudes towards transgender people. Where do such attitudes come from, and how do they relate

to beliefs and behaviors, such as policy support, or willingness to befriend transgender people? In a 2013 nationally representative sample, Americans' attitudes towards transgender people were less warm than attitudes towards lesbian or gay people (Norton & Herek, 2013). Even professional educators, healthcare workers, and counseling professionals report some level of bias against transgender people (e.g., Franzini & Casinelli, 1986; Nisley, 2011; Payne & Smith, 2014; Strong & Folse, 2014). Negative attitudes towards transgender people are particularly pronounced among political conservatives (Norton & Herek, 2013), more religious people (Kanamori et al., 2017; Nagoshi et al., 2008), older people (Landen & Innala, 2000), heterosexuals (Willoughby et al., 2010), and people high in right-wing authoritarianism (Nagoshi et al., 2008) and anti-egalitarianism (Norton & Herek, 2013).

Self-reported transgender attitudes are strongly related, but not identical to people's attitudes towards lesbian and gay people (Nagoshi et al., 2008; Norton & Herek, 2013; Willoughby et al., 2010). People who have greater personal contact with sexual minorities (e.g., lesbian, gay, and bisexual, etc. people) also report more positive attitudes towards transgender people and transgender rights (Flores, 2015; Norton & Herek, 2013). Evidence for a similar effect for transgender contact is mixed. Personal contact with transgender people has been associated with more positive attitudes in most correlational and experimental work (King, Winter, & Webster, 2009; Nisley, 2011; Tompkins et al., 2015; Willoughby et al., 2010) but not all (Flores, 2015).

Finally, self-reported negative attitudes about transgender people are related to beliefs about gender more broadly. Endorsement of the gender "binary", or the idea that there are only two genders, is associated with more negative attitudes towards transgender people (Norton & Herek, 2013), whereas people who believe in a biological basis for transgender identity tend to

report more positive attitudes towards transgender people (Landen & Innala, 2000). Given this, we predict that greater gender essentialism – or the belief that there is an unchangeable masculine or feminine "essence" that determines whether one is a man or a woman – should be predictive of more negative attitudes towards transgender people. Likewise, hostile and benevolent sexism have been associated with greater negativity towards transgender people (Nagoshi et al., 2008).

The Role of Implicit Transgender Attitudes

Clearly attitudes matter in understanding transgender-related beliefs and behaviors. However, to date, with one exception, research has only examined the association between transgender-related beliefs and behaviors with *explicit* transgender attitudes (i.e. attitudes consciously experienced and recognized as one's own; Greenwald & Banaji, 1995). However, transphobia and beliefs about the treatment of transgender people may also be related to *implicit* transgender attitudes (i.e. automatically activated associations; Gawronski & Bodenhausen, 2007). Importantly, implicit measures of transgender attitudes may capture negative attitudes towards transgender people that participants may be unwilling (or unable) to report. Implicit and explicit attitudes towards a group can diverge (Nosek, Banaji, & Greenwald, 2002; Jost, Banaji, & Nosek, 2004), change at varying rates (Westgate, Riskind, & Nosek, 2015; Cao & Banaji, 2016), and differentially correlate with behavior (Hofmann, Gschwendner, Castelli, & Schmitt, 2008; Kurdi, Seitchik et al., in press; c.f., Oswald et al., 2013).

Accordingly, we may see similar divergence between implicit and explicit transgender attitudes - such attitudes may have different sources, different magnitudes, and different consequences. The only existing measure of implicit transgender attitudes (Wang-Jones, Alhassoon, Hattrup, & Lowma, 2017; Wang-Jones, Hauson, Ferdman, Hattrup, & Lowman,

2018) measured attitudes toward "transsexual men" (vs "biological men") and "transsexual women" (vs "biological women"). Because perceived category labels strongly influence IAT performance and implicit attitude measurement (Govan & Williams, 2004), comparing associations towards "transgender people" (vs "cisgender people") likely captures substantively different attitudes than those towards "transsexual men" (vs "biological men") and "transsexual women" (vs "biological women"). Such labels base category membership on the status of a person's genitals rather than individuals' gender and may invoke specific stereotypes. In addition, this approach measures attitudes towards each category separately rather than attitudes toward transgender people as a whole. While considering intersectionality and the differential experiences of transgender men versus women is important (Worthen, 2013), it is also critical to understand how people evaluate transgender people more globally. For example, merely labeling a photograph of a person as transgender, regardless of other factors like activeness, can lead people to rate them as less attractive (Mao, Haupert, & Smith, 2018).

Moreover, there is currently no reliable evidence for the incremental predictive validity of implicit transgender attitudes relative to explicit transgender attitudes (i.e., whether implicit transgender attitudes predict transgender beliefs or behaviors after controlling for explicit attitudes). Such evidence would suggest that implicit attitudes play an independent role in individuals' beliefs about transgender people, with potentially unique causes driving their development and their consequences. Most prior investigations into the incremental predictive validity of implicit attitudes have relied on least squares linear regression, an analysis strategy known to inflate false positives (e.g., Westfall & Yarkoni, 2016) due to an inability to account for measurement reliability. Establishing the incremental predictive validity of transgender attitudes through more appropriate analysis strategies (i.e., structural equation modeling) can

provide evidence for the predictive validity of both implicit transgender attitudes as well as implicit associations more generally.

The Current Work

We sought to expand prior research by developing the first measure of implicit attitudes towards transgender people as a single category. We developed an Implicit Association Test (IAT; Greenwald, McGhee, & Schwartz, 1998) using images of prominent transgender and cisgender celebrities. Across three studies, we validate the IAT and find that robust evidence for anti-transgender implicit attitudes, and that such attitudes are associated with a variety of beliefs and behaviors concerning transgender people and gender, predicting a number of these outcomes even after controlling for explicit transgender attitudes.

Study 1 reports evidence for predictive validity and slight superiority of the celebrity image IAT over a text-based IAT. Study 2 finds predictive validity for this measure of implicit transgender attitudes even among a sample of participants claiming no explicit transgender preferences. Finally, Study 3 uses structural equation modeling to provide evidence that implicit transgender attitudes independently predict a number of transgender-related outcomes even after controlling for explicit attitudes. Across all studies, people exhibit significant preferences for cisgender over transgender people both implicitly and explicitly, and these preferences were moderated by known group differences. In addition, the large sample size used in Study 3 allowed for the first estimate of general implicit transgender attitudes among transgender participants themselves¹, revealing robust ingroup favoritism in implicit attitudes among transgender people can be reliably assessed, and that such attitudes predict important outcomes.

-

¹ Wang-Jones et al. (2017) also report attitudes towards "transsexual women" and "transsexual men" among a sample consisting predominantly of individuals assigned female at birth but who now identify as non-binary.

Study 1

Study 1 compared the validity of two IATs measuring implicit evaluations of transgender versus cisgender people. The first IAT used images of cisgender and transgender celebrities. We decided on celebrities for creating an image-based transgender IAT due to ethical and practical concerns. Using images of non-celebrities on a publicly available research website potentially violates the privacy of transgender people, who might be identified by site visitors. Likewise, generating novel stimuli through computer software would require researchers to impose top-down differences in appearance between transgender and cisgender stimuli, a practice that is potentially offensive and not empirically supported.

However, there are potential drawbacks to using celebrity images as stimuli. For instance, if people are unfamiliar with the celebrities, it may lead to difficulty in categorization marked by unacceptably high error rates. Similarly, subtle differences in the transgender versus cisgender stimuli might reduce the measure's capacity to assess implicit transgender attitudes. Therefore, Study 1 compared the celebrity image-based transgender IAT to a text-based IAT using words directly related to transgender and cisgender people.

Given evidence of robust biases against transgender people in explicit (Willoughby, Hill, & Gonalez, 2010) and implicit (Wang-Jones et al., 2017) attitudes, an IAT that produces larger anti-transgender implicit evaluations should be more sensitive to the underlying construct and thus a superior measure (see Greenwald, Nosek, & Banaji, 2003 for similar rationale when validating other IATs). In addition, since implicit and explicit attitudes are distinct but related constructs (Nosek & Smyth 2007; Nosek et al., 2007), an IAT producing stronger correlations with self-reported transgender attitudes and beliefs should also be considered a superior measure. Just as the correlation between height and weight – two distinct but related constructs - is

weakened when error is introduced into measurement, more accurate measures of implicit attitudes should maximize their correlation with explicit attitudes and other related outcomes (see Axt, 2018 for parallel reasoning). Study 1 thus compared the image and text IATs on the magnitude of anti-transgender evaluations, correlations with related self-report measures, internal reliability and error rates.

Method

Participants

306 volunteers at Project Implicit (https://implicit.harvard.edu; Nosek, 2005) completed both IATs. We sought a sample size that would provide more than 80% power for detecting a small within-subjects effect of d = .20. Participants completed demographics as part of registration ($M_{Age} = 38.7$, SD = 14.2; 71.6% White; 55.2% female; 59.8% US citizens). Degrees of freedom vary due to missing data. Data, materials and analysis syntax for all studies are available at https://osf.io/rcgdx/?view_only=f0006dce1e3849f59b97bd1bf063e074.

Measures

Implicit transgender attitudes. Implicit attitudes were measured using a seven-block IAT. Each participant completed two IATs: an image version and a text-only version. In both versions, attributes were Good words ("Nice", "Pleasure", "Laughter", "Glorious") or Bad words ("Nasty", "Agony", "Hurt", "Rotten"). Both IATs used category labels of "Transgender people" and "Cisgender people" (see Table 1 for block structure).

Stimuli in the image IAT consisted of eight celebrities (four cisgender, four transgender) matched on race, approximate age, and popularity (estimated from Google search returns). To increase familiarity with the stimuli, participants were first shown short descriptions of each celebrity and then completed a 24-trial preliminary training block sorting the images (labeled as

cisgender or transgender) into cisgender or transgender categories. See Appendix A for stimuli and transgender target information.

Stimuli in the text-based IAT consisted of words related to cisgender people ("Cisgender people", "Cisgender", "Cismen", "Ciswomen") and transgender people ("Transgender people", "Transmen", "Transwomen" "Trans"), and did not include a preliminary training block.

IATs followed the design recommended in Nosek, Greenwald, & Banaji (2007) and were scored by the *D* algorithm (Greenwald, Nosek, & Banaji, 2003), such that more positive scores indicated more positive associations with cisgender versus transgender people. Data from nine participants were excluded from analyses due to having more than 10% of trials faster than 300 milliseconds on either IAT (Nosek et al., 2007).

Explicit transgender attitudes. Participants reported their preference between cisgender and transgender people (-3= "I strongly prefer transgender to cisgender people", +3 = "I strongly prefer cisgender to transgender people"). Warmth towards transgender and cisgender people separately was measured using two thermometer items (1 = "Very cold", 7 = "Very warm").

Table 1

Block Structure of the Image Transgender IAT

Block	Trials	Trial stimuli	Example Pairings
Training	24	Only images	Cisgender/Transgender (categories)
1	20	Only images	Cisgender/Transgender (categories)
2	20	Only words	Good words/Bad words (categories)
3	20	Words and images	Transgender People + Bad words/Cisgender People + Good words
4	40	Words and images	Transgender People + Bad words/Cisgender People + Good words
5	28	Only images	Transgender/Cisgender (categories)
6	20	Words and images	Cisgender People + Bad words/Transgender People + Good words
7	40	Words and images	Cisgender People + Bad words/Transgender People + Good words

Support for policies affecting transgender people. Participants reported agreement with five transgender-related policies (1= "Strongly disagree"; 7= "Strongly agree"): bathroom use, adoption rights, insurance coverage for transgender care, ability to dress in a manner matching expressed gender, and obtaining new identification. Higher scores indicated greater agreement with policies allowing more rights or freedom to transgender people (α = .87; see Appendix B).

Self-reported Transphobia. The nine-item Transphobia scale (Nagoshi et al., 2008) includes items such as "I think there is something wrong with a person who says that they are neither a man nor a woman" (1= "Strongly disagree", 7= "Strongly agree). Higher scores indicated greater transphobia ($\alpha = .86$).

Procedure

Participants completed the IATs in randomized order, followed by the self-report measures in randomized order.

Results

We compared the image and text IATs on internal reliability, error rates in critical blocks, and overall *D* scores. We computed Cronbach's alpha (Cronbach, 1955) for each IAT by matching the 60 critical trials in blocks 3-4 with the 60 critical trials in blocks 6-7, then dividing these trials into three parcels of 20 trials (first 20 trials of blocks 3-4 and first 20 trials of blocks 6-7 into the first parcel, etc.) and computing *D* scores for each parcel.

Both IATs exhibited acceptable internal reliability and error rates. The image IAT ($\alpha = .72$) was slightly more reliable than the text-based IAT ($\alpha = .70$), and using the procedure outlined by Feldt (1969), the two α 's did not reliably differ from one another, W = 0.95, p = .337. The

image IAT (M = 6.27%, SD = 5.71) and the text-based IAT (M = 5.91%, SD = 5.94) also had comparably low error rates, t(305) = 1.19, p = .234, d = .07.

Both IATs found more positive implicit associations for cisgender versus transgender people on average. However, the image IAT (M = .31, SD = .39) produced larger effects than the text IAT (M = .17, SD = .42), t(305) = 5.26, p < .001, d = .30, 95% CI [.19, .42].

Finally, both IATs reliably correlated with self-reported warmth towards transgender people, relative preferences between cisgender and transgender people, transphobia, and support for transgender-related policies (all |r|'s > .15, all p's < .014, see Table 2 for correlation matrix and descriptive statistics). There were no significant differences between the IATs in their correlations with warmth towards transgender people (t(292) = -0.23, p = .818), warmth towards cisgender people (t(288) = -0.27, p = .789), explicit preferences between transgender and cisgender people (t(289) = 0.31, p = .975) or transphobia (t(276) = 0.56, p = .573). The image IAT was marginally more correlated with support for transgender policies than the text-based IAT, t(278) = 1.91, p = .057.

Discussion

Two IATs assessing implicit attitudes towards transgender people – one using images of transgender and cisgender celebrities and one using words - showed more negative associations with transgender versus cisgender people and correlated with self-reported explicit attitudes towards transgender people and beliefs about their treatment. The IATs had comparable internal reliability and error rates, but the image-based IAT produced greater mean-level biases against transgender people and was a slightly better predictor of support for transgender policies. This is strong evidence that the image-based IAT is an equal (if not better) measure of implicit transgender attitudes as compared to the text-based IAT.

Table 2 Descriptive Statistics and Correlations among Study 1 Measures (N = 260)

Measure	Mean	SD	1	2	3	4	5	6	7
1. Image IAT <i>D</i> -score	0.31	0.39	-	[.22, .44]	[09, .16]	[27,03]	[.13, .35]	[39,17]	[.15, .38]
2. Text IAT <i>D</i> -score	0.17	0.42	0.33	-	[07, .17]	[28,05]	[.12, .35]	[27,03]	[.11, .34]
3. Warmth for cisgender	5.27	1.34	^{ns} 0.04	ns 0.05	-	[.21, .43]	[.17, .39]	[14, .10]	[03, .21]
4. Warmth for transgender	4.88	1.40	-0.15	-0.17	0.32	-	[57,39]	[.41, .59]	[68,53]
5. Relative preference	4.58	1.03	0.24	0.24	0.29	-0.49	-	[57,39]	[.49, .65]
6. Policy Advocacy	5.84	1.36	-0.29	-0.16	ns -0.02	0.51	-0.48	-	[76,58]
7. Self-reported transphobia	2.89	1.27	0.27	0.22	ns 0.09	-0.61	0.57	-0.68	-

Note. ^{ns} denotes a correlation where $\underline{p > .05}$. All other correlations significant at p < .05.

The online supplement details another study (Study S1:

https://osf.io/c764w/?view_only=f0006dce1e3849f59b97bd1bf063e074) providing additional evidence of validity for the image-based transgender IAT. Specifically, Study S1 (N =720) demonstrated known-groups validity, with heterosexual participants exhibiting more negative implicit transgender associations than gay and lesbian participants (d = .46, p = .008). This finding is consistent with existing work on explicit attitudes showing that heterosexual people self-report more negative attitudes towards transgender people than non-heterosexual participants (Willoughby et al., 2010). Results from Study S1 also replicated the reliable correlations between the IAT and explicit preference for cisgender versus transgender people (r = .26, p < .001), transphobia (r = .32, p < .001), and support for transgender-related policies (r = -.19, p < .001). Support for transgender-related policies, including adoption rights, ability to use the bathroom and dress in accordance with one's identified gender, and health insurance coverage for transitioning, was consistently lower among people with stronger implicit and explicit preferences for cisgender over transgender people.

Across two initial studies, we found significant implicit and explicit preferences for cisgender over transgender people, which correlated reliably with transphobia and support for transgender-related policy issues. In Study 2, we sought to provide a stronger test of the predictive validity of implicit transgender attitudes. In particular, we investigated whether the transgender IAT would be related to outcomes like transphobia and support for policies concerning transgender people even in a sample with no self-reported preference between cisgender and transgender people. That is, among a group of people who claim to have no explicit bias, do the effects of the IAT disappear? If the IAT is simply an alternative way of measuring the same attitudes people are willing to self-report explicitly, then it should not

predict outcomes in a group of people who all claim to have no explicit preferences. In contrast, if implicit transgender attitudes continue to predict outcomes even among participants equally non-biased on explicit transgender attitudes, it would provide further evidence that implicit transgender attitudes are distinct from explicit attitudes, and independently predict meaningful outcomes.

Study 2

Method

Participants

Participants were US-citizen volunteers at Project Implicit. At the start of the study, participants were first asked for their relative explicit preference for cisgender versus transgender people. Unknown to participants, only those reporting no preference for transgender versus cisgender people (32%) were eligible to continue. In total, 415 participants ($M_{\rm Age}$ = 35.24, SD = 15.1; 74.5% White; 69.9% female) provided usable IAT data, which provided more than 95% power at detecting the correlation between implicit transgender attitudes and self-reported transphobia found in Study 1 (r = .27). Nine participants were removed from analyses using the same criteria as Study 1. The study was also restricted to self-identified liberals and conservatives.

Measures

Participants completed the same measures as in Study S1, including the transgender IAT $(\alpha = .78)$, self-reported transphobia $(\alpha = .84)$, support for transgender-related policies $(\alpha = .85)$,

warmth toward transgender people, warmth toward cisgender people, and measures of sexual and gender identity.²

Procedure

Following the explicit preference screening item, participants completed the IAT.

Afterwards, participants completed all other measures were completed in a randomized order.

Results

As in Study 1, participants had more positive implicit associations for cisgender versus transgender people, (M = 0.17, SD = 0.44, d = 0.39, t(414) = 8.03, p < .001). See Table 2 for descriptive statistics and a correlation matrix for Study S2 measures.

Stronger implicit preferences for cisgender versus transgender people were reliably associated with less support for pro-transgender policies, r = -.16, p = .002, greater self-reported transphobia, r = .26, p < .001, and less warmth toward transgender people, r = -.14, p = .005. Implicit transgender attitudes were not reliably associated with warmth toward cisgender people, r = -.05, p = .321.

Discussion

Even in a sample of participants reporting no explicit preferences for cisgender versus transgender people, we found evidence for significant *implicit* preferences for cisgender over transgender people. These implicit transgender attitudes continued to predict support for transgender-related policies and transphobia. That is, while all participants reported that they had no explicit bias, those who scored higher on the IAT were less likely to support transgender-related polices, such as bathroom and adoption rights, and more likely to report feelings and behaviors indicative of transphobia. These results suggest that implicit transgender attitudes play

² Participants also reported political party affiliation (Democrat or Republican), which was not included in primary analyses.

Table 2

Descriptive Statistics and Correlations among Measured Variables in Study 2

Measure	Mean	SD	1	2	3	4	5
1. IAT <i>D</i> -score	0.17	0.44	-	[15, .05]	[24,04]	[25,06]	[.16, .35]
2. Warmth for cisgender	5.24	1.31	05 ^{ns}	-	[.74, .82]	[.09, .28]	[31,12]
3. Warmth for transgender	5.23	1.30	14	.78	-	[.22, .40]	[45,27]
4. Policy advocacy	5.88	1.32	16	.18	.31	-	[60,45]
5. Self-reported transphobia	2.73	1.15	.26	22	37	53	-

Note. ^{ns} denotes a correlation where $\underline{p > .05}$. All other correlations significant at p < .05.

a unique role in understanding transgender-related beliefs, independent of explicit transgender attitudes. The transgender IAT is then not only a different *way* of measuring attitudes; it also measures a different *kind* of attitude.

Study 3 had several goals. First, we sought to provide an even stronger test of the incremental predictive validity of implicit transgender attitudes. We did so by including a broader range of outcome measures, including prior contact with transgender people, willingness to engage in romantic relationships with a transgender person, and more general gender-based beliefs (including gender essentialism, and hostile and benevolent sexism). Second, we sought statistically robust evidence that implicit transgender attitudes predict such outcomes beyond explicit transgender attitudes by relying on structural equation modeling analyses that properly account for measurement reliability (Westfall & Yarkoni, 2016). Third, we included tests of model fit to investigate the question of whether implicit and explicit transgender attitudes are best conceived as a single construct, two independent constructs, or two distinct-but-related constructs. Finally, given our capacity to recruit a large sample (*N* > 2,000), Study 3 was able to provide the first estimate of general implicit transgender attitudes among transgender people.

Study 3

Method

Participants

2185 volunteers (M_{Age} = 32.4, SD = 13.0; 72.7% White; 60.4% female; 69.6% US citizens) at Project Implicit provided eligible IAT data for the study, which was the "featured task" on the site's front page. We collected data until there were at least 50 transgender participants with usable IAT data and at least 350 participants completing each outcome measure, which exceeds the minimum suggested sample size for SEM analyses (Kline, 2005).

Due to delays in study replacement, the final sample was slightly larger. The final sample provided at least 80% power for detecting a correlation as small as r = .14 between implicit transgender attitudes and any individual outcome measure. We only analyzed data once the entire sample had been collected.

Measures and Procedure

Participants completed the following measures in randomized order.

Implicit transgender attitudes. Participants completed the image IAT from Study 1 (α = .79). For SEM analyses, the implicit construct was estimated by four indicators, calculated by dividing each IAT block into four bins and creating a D score for each bin ($\alpha = .84$). Participants were removed from analyses using the same criteria as Study 1 (2.5% of IAT scores).

Explicit transgender attitudes. Participants completed the relative explicit preference item and thermometer items from Study 1. Participants also completed two items indicating how much they liked cisgender and transgender people separately (1= "Strongly dislike", 7= "Strongly like"). These additional items allowed for SEM analyses, as estimating latent constructs generally requires a minimum of three indicators (Bollen & Hoyle, 2012).

The explicit construct was estimated by three (standardized) indicators: the explicit preference item, a difference score between thermometer items, and a difference score between liking items ($\alpha = .87$). Difference scores were calculated such that more positive scores indicated more warmth or liking of cisgender people. For least squares linear regression and correlational analyses, we calculated an aggregate explicit attitude variable by averaging these three standardized variables.³

³ Study 3 also included items regarding eigender and transgender men and women. These items are available in the online dataset but are not included in analyses.

Demographics. Participants completed a 14-item demographics questionnaire, including gender identity, age, race, ethnicity, and country of citizenship (all variables are available in the online dataset). Two items assessed gender: participants first reported the sex they were assigned at birth (male or female), followed by their current gender identity (male, female, trans male/ trans man, trans female/ trans woman, genderqueer/ gender nonconforming, a different identity; participants could select multiple categories).

Participants were categorized as cisgender if sex assigned at birth matched current gender identity. Participants were categorized as transgender if they either 1) reported their gender identity as "trans male/ trans man" or "trans female/ trans woman" (and did not report their gender identity as "genderqueer" or "a different identity"), or 2) reported their gender identity as male or female, and this differed from the sex assigned at birth.

Outcome measures. Participants were randomly assigned to complete two of nine outcome measures. Detailed wording and scoring information can be found in Appendix C:

- 1) Support for four transgender-related policies (16-items; adapted from Roberts, Ho, Rhodes, & Gelman, 2017): transgender people serving in the military, transgender bathroom bans, university-provided counseling services for transgender people, and banning "trans panic" as a legal defense. Attitudes on each policy were strongly correlated (all r's > .53), and thus combined into an aggregate (α = .93); higher values indicate more agreement with policies supportive of transgender people.
- 2) Past experience or willingness to have a romantic relationship with a transgender person (5 items; $\alpha = .89$). Higher values indicated greater willingness or experience.

- 3) Previous or current contact with transgender people (4 items; $\alpha = .66$)⁴; higher values indicated more contact.
- 4) *Misconceptions about transgender people* (20 items; $\alpha = .94$; sample items:
- "Transgender people are confused about their sexuality," "Transgender people are trying to trick others," "Transgender people are confused about gender"); higher values indicate greater endorsement of misconceptions.
- 5) *Transgender Attitudes and Belief Scale* (TABS; Kanamori et al., 2017; 29 items, α = .96; sample item: "A person does not have to be clearly male or female to be normal and healthy"); higher values indicate more positive attitudes/beliefs about transgender people.
- 6) *Gender Essentialism* (Hettinger, 2014; 5 items, $\alpha = .80$, sample item:
- "Masculinity and femininity are mutually exclusive categories, and each person either belongs to one or the other"); higher scores indicate greater essentialism.
- 7) Ambivalent Sexism Inventory (Glick & Fiske, 1996; 22 items): Hostile Sexism ($\alpha =$
- .92) and Benevolent Sexism (α = .84) subscales. Higher scores indicate greater sexism. Two additional measures are available in the online dataset but not included in primary analyses (familiarity with IAT stimuli and feelings towards individuals of different sexual orientations).

Results

Comparing Cisgender and Transgender Participants

Once again, we found significant implicit and explicit preferences for cisgender over transgender people, on average. Importantly, however, these attitudes were moderated by gender identity. By including 60 self-identified transgender participants, Study 3 allowed for the first comparison of implicit transgender attitudes between cisgender and transgender participants. On

22

⁴ This measure also included parallel items about contact with gay and bisexual people (available online).

explicit measures, cisgender (M = .57, SD = 1.06) and transgender participants (M = -.57, SD = 1.14) both demonstrated explicit ingroup favoritism (all t's > 3.84, all p's < .001, all d's > .50; see online supplement for individual tests) and these explicit attitudes reliably differed between groups, t(1918) = 8.15, p < .001, d = 1.04. As expected, people generally felt more positively towards their own group.

Surprisingly, similar results were found for implicit attitudes. On the IAT, cisgender (M = .19, SD = .45) and transgender participants (M = -.19, SD = .45) both showed more positive implicit associations towards people from their own group (all t's > 3.28, all p's < .003, all d's > .41; see online supplement for individual tests) and these implicit attitudes reliably differed between groups, t(1993) = 6.38, p < .001, d = .84. See Table 3 for descriptive statistics of Study 3 measures. This stands in stark contrast to implicit attitudes in other domains, such as race, that rarely show robust in-group favoritism on implicit measures (e.g., Nosek et al., 2007).

Correlations Between Transgender Attitudes and Outcome Measures

IAT D scores and the aggregate explicit preference variable reliably correlated with all outcome measures in the expected direction (all |r|'s > .291, all p's < .001). See Table 3 for descriptive statistics as well as correlations with IAT D scores and the aggregate explicit attitude variable.⁵ Compared to the IAT, the explicit measure was more strongly correlated with seven of the eight outcomes (see online supplement for tests comparing correlation strength).

Predictive validity of the Transgender IAT

We investigated whether the Transgender IAT continued to predict meaningful outcomes, even after accounting for people's self-reported explicit attitude. We first tested for incremental predictive validity of the implicit and explicit transgender attitude measures using least squares

⁵ The IAT and aggregate explicit preference variable were reliably correlated, r = .363, p < .001.

Table 3
Descriptive Statistics and Correlations (r) With IAT D Score and Explicit Preference for Study 3 Measures

Mean	SD	Correlation with IAT D	Correlation with Explicit Preference
5.69	1.23	41 [48,32]	60 [66,53]
1.79	1.91	40 [48,32]	53 [59,46]
1.71	1.21	30 [38,22]	40 [47,32]
4.38	0.72	41 [49,33]	71 [76,66]
2.03	1.03	.34 [.25, .42]	.59 [.52, .65]
2.89	1.38	.33 [.24, .41]	.50 [.53, .65]
2.61	0.95	.29 [.20, .38]	.36 [.27, .44]
2.30	1.10	.29 [.20, .38]	.51 [.44, .48]
•	5.69 1.79 1.71 4.38 2.03 2.89 2.61	5.69 1.23 1.79 1.91 1.71 1.21 4.38 0.72 2.03 1.03 2.89 1.38 2.61 0.95	5.69 1.23 41 [48,32] 1.79 1.91 40 [48,32] 1.71 1.21 30 [38,22] 4.38 0.72 41 [49,33] 2.03 1.03 .34 [.25, .42] 2.89 1.38 .33 [.24, .41] 2.61 0.95 .29 [.20, .38]

Note. All correlations significant at p < .001.

linear regression, predicting each outcome from participants' IAT D score and aggregate explicit attitude variable (see Table 4). Using this analysis approach, stronger implicit and explicit preferences for cisgender over transgender people predicted lower policy support, less relationship interest, less contact, more misconceptions, less positive beliefs and attitudes towards transgender people, greater gender essentialism, and increased hostile and benevolent sexism (all $|\beta|$'s > .11, all t's > 2.40, all p's < .017).

These linear regression analyses are helpful in drawing comparisons to prior work, but this analysis strategy has been shown to increase false positives for claims of incremental validity by not accounting for measurement (un)reliability (Westfall & Yarkoni, 2016). As a result, we also tested for independent predictive validity using an analysis strategy that accounts for measurement reliability: structural equation modeling.

Table 4

Coefficients and Test Statistics for Linear Regression Analyses in Study 3

Outcome	Explicit β	t	p	Implicit β	t	p	Model R ²
1. Policy support	52	-12.75	<.001	23	-5.60	<.001	.40
2. Relationship interest	44	-10.73	<.001	25	-6.08	<.001	.33
0 m	22	7. 2.2	001	4.5	2.70	001	10
3. Transgender contact	33	-7.23	<.001	17	-3.79	<.001	.18
4. Attitude and Belief Scale	65	-17.76	< 001	10	177	<.001	52
4. Attitude and Bellet Scale	65	-17.70	<.001	18	-4.//	<.001	.53
5. Transgender misconceptions	.63	12.40	<.001	.13	2.95	.003	.36
3. Transgender imsconceptions	.03	12.10	<.001	.13	2.73	.003	.50
6. Gender essentialism	.44	10.12	<.001	.19	4.36	<.001	.28
7. Benevolent sexism	.29	5.73	<.001	.18	3.61	<.001	.16
8. Hostile sexism	.47	9.88	<.001	.12	2.40	.017	.28

For each outcome measure, we fit a set of nested structural equation models, in which a latent implicit attitude factor and a latent explicit attitude factor predicted the manifest outcome variable. Each latent variable was identified by fixing the path to its first element at 1, and the implicit and explicit latent factors were allowed to freely covary. See Figure 1 for a schematic path diagram. Evidence of incremental validity was present if removing the direct path between the implicit latent variable and the outcome measure significantly reduced model fit.

We found evidence for incremental validity of the implicit construct for all eight outcomes (all X^2 's > 4.41, all p's < .036), statistically replicating the result of traditional OLS regression. All SEM path coefficients were in the same direction as in the regression analyses. See Table 5.

Tests of Construct Independence

The incremental predictive validity of the IAT over self-report is suggestive evidence that these different measures assess different types of attitudes - but this assumption can also be tested directly. To assess whether implicit and explicit transgender attitudes are separable constructs, we examined the relationship between the implicit and explicit latent factors (e.g. Nosek & Smyth, 2007). We fit three nested structural equation models to Study 3 data (see Figure 2 for path diagrams), and found that a model allowing implicit and explicit transgender attitudes to be distinct but related constructs fit the data significantly better than a model which fixed them to one unitary construct, $X^2(1) = 2598.92$, p < .001, or a model which fixed them to be two wholly separate constructs, $X^2(1) = 292.81$, p < .001. See Table 6 for model fit statistics.

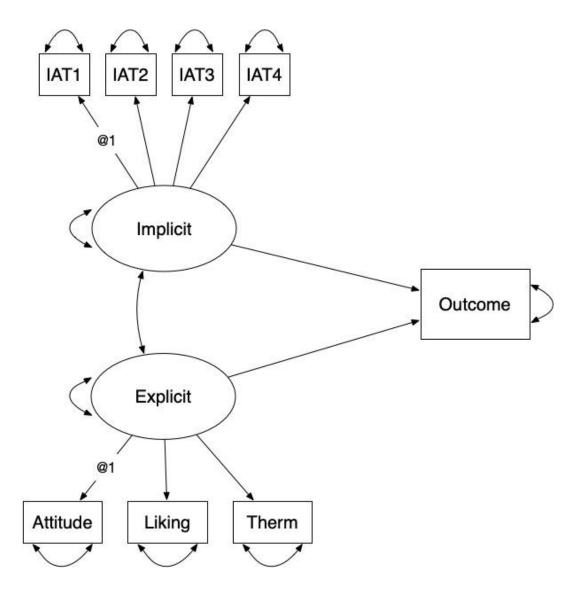


Figure 1. Schematic path diagram for the structural equation models assessing incremental validity in Study 3. Means for all manifest variables were estimated (not shown here).

Table 5
Coefficients and Test Statistics for SEM Analyses in Study 3

								Model	Comparison
Outcome		AIC	CFI	TLI	RMSEA	Explicit β	Implicit β	Δ -2LL	p
1. Policy support									
• • • • • • • • • • • • • • • • • • • •	Full Model	14196.97	.996	.993	.027	-0.79 [-0.93, -0.65]	-0.79 [-1.11, -0.48]		
	Explicit-Only Model	14218.32	.992	.989	.035	-0.95 [-1.08, -0.82]		23.35	< .001
2. Relationship in	nterest								
	Full Model	14690.12	.996	.993	.027	-0.88 [-1.06, -0.70]	-1.34 [-1.82, -0.86]		
	Explicit-Only Model	14717.62	.991	.987	.037	-1.11 [-1.28, -0.95]		29.50	< .001
3. Transgender co	ontact								
	Full Model	14344.35	.994	.990	.032	-0.53 [-0.66, -0.39]	-0.34 [-0.67, -0.02]		
	Explicit-Only Model	14346.77	.993	.990	.033	-0.60 [-0.71, -0.48]		4.41	.036
4. Attitude and Bo	elief Scale								
	Full Model	13635.67	.993	.990	.033	-0.63 [-0.70, -0.55]	-0.25 [-0.41, -0.09]		
	Explicit-Only Model	13642.60	.992	.989	.035	-0.68 [-0.74, -0.61]		8.93	.003
5. Transgender m	isconceptions								
	Full Model	14066.29	.996	.993	.027	0.69 [0.56, 0.81]	0.32 [0.03, 0.60]		
	Explicit-Only Model	14068.98	.995	.993	.028	0.75 [0.65, 0.86]		4.69	.030
6. Gender essentia	alism								
	Full Model	14387.51	.994	.990	.033	0.86 [0.70, 1.02]	0.59 [0.23, 0.95]		
	Explicit-Only Model	14395.57	.992	.989	.035	0.98 [0.83, 1.12]		10.06	.002
7. Benevolent sex	xism								
	Full Model	14072.87	.995	.992	.029	0.31 [0.19, 0.43]	0.52 [0.21, 0.84]		
	Explicit-Only Model	14081.34	.994	.991	.032	0.41 [0.30, 0.52]		10.47	.001
8. Hostile sexism									
	Full Model	14135.42	.994	.991	.030	0.58 [0.45, 0.71]	0.42 [0.08, 0.76]		
	Explicit-Only Model	14139.18	.994	.991	.031	0.66 [0.55, 0.78]		5.77	.016

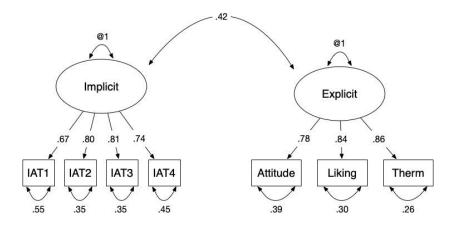
Note. AIC = Akaike Information Criterion; CFI = Comparative Fit Index; TLI = Tucker-Lewis Index; RMSEA = Root Mean Square Error of Approximation; -2LL = -2 Log Likelihood. All *p*-values based on tests with 1 df. Values in brackets are 95% confidence intervals.

Table 6
Model Fit Statistics for SEM Measurement Models in Study 3

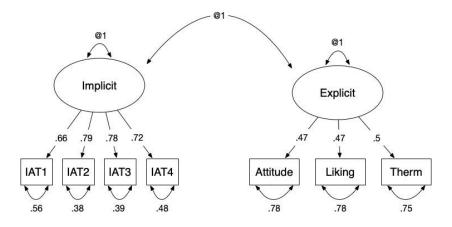
							Comp	w/Model 1
Model	AIC	CFI	TLI	RMSEA	df	-2LL	Δ -2LL	p
Model 1: Related Constructs	13,836.08	.995	.99	.033	15166	44,168.08	-	-
Model 2: Identical Constructs	16,433.00	.62	.42	.28	15167	46,767.00	2,598.92	<.001
Model 3: Unrelated Constructs	14,126.89	.95	.93	.10	15167	44,460.89	292.81	<.001

Note. AIC = Akaike Information Criterion; CFI = Comparative Fit Index; TLI = Tucker-Lewis Index; RMSEA = Root Mean Square Error of Approximation; -2LL = -2 Log Likelihood. All *p*-values based on tests with 1 df.

Model 1: Related Constructs



Model 2: Identical Constructs



Model 3: Unrelated Constructs

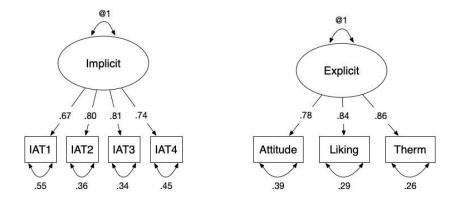


Figure 2. Path diagrams for the structural equation models testing construct independence in Study 2. Means for all manifest variables were estimated (not shown here). All coefficients represent standardized paths.

General Discussion

We introduced and validated a novel measure of implicit transgender attitudes, and showed that implicit and explicit transgender attitudes reflect distinct but related constructs. Across four studies, we found evidence of robust implicit and explicit preferences for cisgender (over transgender) people, the strength of which was moderated by sexual orientation and gender identity. Even after accounting for explicit transgender attitudes, implicit transgender attitudes independently predicted meaningful outcomes, including transphobia, support for transgender-related policies, prior contact with transgender people, willingness to engage in romantic relationships with transgender people, as well more general gender-related beliefs like hostile sexism and gender essentialism. These findings emphasize the importance of implicit assessments of transgender attitudes; implicit measures can provide relevant information that people may not be willing (or able) to self-report.

Implicit transgender attitudes independently predict meaningful beliefs and experiences

Using both simultaneous linear regression and SEM analyses, we found evidence for incremental validity of the Transgender IAT above and beyond people's self-reported explicit preferences. People with stronger implicit preferences for cisgender (over transgender) people were less likely to support policies supportive of transgender people, such as university-provided counseling services for transgender people and the elimination of "transpanic" as a legal defense, and more likely to support policies detrimental to transgender people, such as bans on bathroom use and military service. They held more misconceptions about transgender people, and were more likely to agree with inaccurate and potentially harmful statements such as "Most transgender people are sex workers," "Transgender people are a danger to children," and "Transgender people are secretly lesbian, gay, or bisexual." People with stronger implicit

preferences for cisgender over transgender people also had less experience with (and were less willing to consider) romantic relationships with a transgender person, and generally had more infrequent contact with or knew fewer transgender people. This finding last is notable in that evidence for the contact hypothesis for transgender attitudes in the existing literature to date has been mixed (e.g., (Nisley, 2011; Flores, 2015).

Finally, as expected, implicit transgender attitudes were related to more general genderbased beliefs. Gender essentialism – or the belief that gender is characterized by a defining and immutable underlying essence and thus forms a "natural kind" – was related to more negative implicit (and explicit) attitudes towards transgender people. People with stronger implicit preferences for cisgender (over transgender) people also reported higher rates of hostile (e.g., "Women seek to gain power by getting control over men.") and benevolent (e.g., "Many women have a quality of purity that few men possess.") sexism, and are consistent with a pattern of ambivalent sexism in which subjectively positive (but stereotyped and restrictive) feelings towards women co-exist with sexist antipathy or prejudice (Glick & Fiske, 1996). These results replicate previous work showing that ambivalent sexism is associated with explicit transgender attitudes (Nagoshi et al., 2008), and extend effects to implicit attitudes as well.

Study 3 results are noteworthy because they present one of the first uses of SEM to show evidence for the incremental predictive validity of implicit attitudes. The few existing tests of incremental predictive validity of implicit associations using SEM have produced both positive (Axt, Bar-Anan, & Vianello, 2018) and negative (Brick & Lai, 2018) results. The present work expands this literature by providing evidence for the incremental predictive validity of implicit attitudes for a number of outcomes; we hope these data spur additional investigations into when implicit attitudes do or do not predict relevant beliefs and behaviors. The results found here are

broadly supportive of the independent role of implicit attitudes in predicting certain outcomes, but it remains unclear whether similar findings will emerge in other attitudinal domains.

It is worth nothing that while this work shows implicit transgender attitudes statistically predict relevant outcomes, such as contact with transgender people or belief in misconceptions about transgender people, they provide no evidence that implicit attitudes are *causally* related to such outcomes. Indeed, evidence that changes in implicit attitudes are associated with changes in relevant behavior is inconclusive (Forscher, Lai et al. 2018). Thus, having established these correlational relationships, it is critical that subsequent work test whether implicit transgender attitudes have a causal effect on these outcomes. Such evidence would suggest that manipulations targeting implicit associations may be an avenue for interventions seeking to change beliefs about transgender people, complementing existing interventions that target propositional knowledge (e.g., Broockman & Kalla, 2016).

Implicit Favoritism Among Transgender Participants

A strength of the present research is its large sample sizes and inclusion of transgender participants. To our knowledge, this work presents the first estimate of general implicit transgender attitudes (i.e., towards "transgender people" as the focal category) among transgender people. One noticeable result is that transgender participants showed implicit ingroup favoritism (d = .424) at levels nearly identical to their cisgender counterparts (d = .415). These results are striking because they contrast starkly with a lack of implicit ingroup favoritism on the IAT found in other minority populations, such as in race (e.g., Nosek et al., 2007) and religion (Rudman et al., 2002). An interesting and related exception comes from sexual orientation, which has shown consistent implicit in-group favoritism in lesbian- and gay-

identified populations (Westgate et al., 2015). Further exploring the causes behind this variation in implicit ingroup favoritism among minority populations should be a focus of future work.

Transgender Attitudes and Gender Essentialism

Another intriguing finding from this work was the positive correlation between anti-transgender implicit attitudes and gender essentialism. This measure of essentialism assessed the belief that there are fundamental differences between genders, and that these differences should dictate the roles, occupations, or opportunities available to each gender (e.g., Smiler & Gelman, 2008). Previous work has found that endorsement of the gender binary – a component of gender essentialism – is related to more negative explicit attitudes towards transgender people (Norton & Herek, 2013) but this is the first empirical evidence for a relationship between the broader construct of gender essentialism and attitudes (implicit or explicit) towards transgender people. Although this may seem unsurprising, it contrasts with related work finding that essentialist beliefs about sexual orientation predict more *positive* attitudes towards lesbian and gay people (Roberts et al., 2017). One possible explanation is that transgender people may be viewed as threatening rigid gender structures (Ching & Xu, 2018).

However, it is also possible that "gender essentialism" – like essentialist beliefs about sexual orientation - could be construed in a manner more favorable towards transgender people. That is, endorsing "gender essentialism" as the belief that individuals are born with an "essential" gender identity (or lack thereof) that does not need to align with sex assigned at birth would likely correlate with more positive transgender attitudes. For example, belief that transgender identity itself has a biological basis has been associated with more positive attitudes towards transgender people (Landen & Innala, 2000). Similarly, in Study 3, greater agreement with the TABS item "Whether a person is male or female depends upon whether they feel male

or female" was associated with more positive transgender attitudes, both implicitly (r = .33, p < .001) and explicitly (r = .57, p < .001). Subsequent research on this topic should further explore how different forms of gender essentialist beliefs relate to attitudes and behaviors concerning transgender people.

Available Resources and Future Uses

We hope researchers will find this transgender IAT useful in studying the development of transgender attitudes and the causes or consequences of transphobia. To aid in that goal, we have made data and materials available, and have programmed an Inquisit version of the transgender IAT. These resources can be accessed at http://bit.ly/2y6LJdp.

One possible concern with the transgender IAT is its potential dependence on participants' familiarity with the transgender celebrities used as stimuli. It is important to note that past research suggests IAT category labels are far more important than the specific stimuli used (Dasgupta & Greenwald, 2001), and consistent with this work, Study 1 found that the image-based transgender IAT had similar internal reliability, error rates and predictive validity as a text-based IAT. In addition, a subset of participants (N = 249) in Study 3 rated their familiarity with each of the transgender celebrities. Participants who were not familiar with any of the transgender celebrities exhibited reliability on the IAT at levels comparable to participants who on average reported being at least "a little" familiar with each transgender celebrity (No familiarity $\alpha = .79$, A little familiarity $\alpha = .84$), and the two groups did not differ significantly in IAT error rates (No familiarity M = .08, SD = .07; A little familiarity M = .07, SD = .06; t(247) = 1.75, p = .082). While familiarity with the stimuli may be helpful, there is little evidence to suggest that such familiarity is required to achieve satisfactory measurement.

We anticipate that this measure of implicit transgender attitudes will assist researchers in understanding how such attitudes relate to other transgender-related beliefs or behaviors, as well as how implicit transgender attitudes change over time. Given evidence of changes in implicit attitudes towards gay people (Westgate et al., 2015), similar changes in implicit attitudes towards transgender people may occur in the coming years. The IAT introduced here could also be useful to researchers and the public in raising awareness of transphobia. While the transgender community has been historically under-researched and under-represented in psychological literature, that is changing (Tompkins et al., 2015). Future research may contribute to greater awareness in addressing how implicit and explicit attitudes impact the daily lives of transgender people.

References

- Almeida, J., Johnson, R. M., Corliss, H. L., Molnar, B. E., & Azrael, D. (2009). Emotional distress among LGBT youth: The influence of perceived discrimination based on sexual orientation. *Journal of Youth and Adolescence*, *38*(7), 1001-1014. doi: 10.1007/s10964-009-9397-9
- Associated Press (2017, July 17). "Lawsuit says North Carolina 'bathroom bill' effects still felt." Los Angeles Times. Retrieved from http://www.latimes.com/nation/nationnow/la-na-nc-bathroom-bill-lawsuit-20170721-story.html
- Axt, J. R. (2018). The best way to measure explicit racial attitudes is to ask about them. *Social Psychological and Personality Science*. Advance online publication. doi: https://doi.org/10.1177/1948550617728995
- Axt, J.R., Bar-Anan, Y & Vianello, M. (2018). *The relation between evaluation and racial categorization of emotional faces*. Manuscript submitted for publication.
- Brick, C. & Lai, C.K. (in press). Explicit (but not implicit) environmentalist identity predicts proenvironmental behavior and policy preferences. *Journal of Environmental Psychology*.
- Bollen, K. A. & Holye, R. H. (2012). Latent variables in structural equation modelling. In R. H. Holye (Ed.) *Handbook of Structural Equation Modeling* (pp. 56-67). New York, NY: Guilford.
- Brice-Saddler, M. (2019, 1). Two women charged with sexually assaulting a transgender woman in a North Carolina bar bathroom, *Washington Post*. Retrieved from https://www.washingtonpost.com/nation/2019/01/09/two-north-carolinians-charged-with-sexually-assaulting-transgender-woman-bar-bathroom/?noredirect=on&utm_term=.ba4dac1dd3eb
- Broockman, D., & Kalla, J. (2016). Durably reducing transphobia: A field experiment on door-to-door canvassing. *Science*, *352*(6282), 220-224. doi: 10.1126/science.aad9713.
- Cao, J., & Banaji, M. R. (2016). The base rate principle and the fairness principle in social judgment. *Proceedings of the National Academy of Sciences*, 113(27), 7475-7480. doi: 10.1073/pnas.1524268113
- Ching, B. H. H., & Xu, J. T. (2018). The effects of gender neuroessentialism on transprejudice: An experimental study. *Sex Roles*, 78(3-4), 228-241. doi: https://doi.org/10.1007/s11199-017-0786-3.
- Cronbach, L. J. (1955). Processes affecting scores on understanding of others and assumed similarity. *Psychological Bulletin*, *52*, 177–193. doi: http://dx.doi.org/10.1037/h0044919

- Dasgupta, N., & Greenwald, A. G. (2001). On the malleability of automatic attitudes: Combating automatic prejudice with images of admired and disliked individuals. *Journal of Personality and Social Psychology*, 81(5), 800-814. doi: http://dx.doi.org/10.1037/0022-3514.81.5.800
- Diamond, J. (2017, August 25). "Trump signs directive banning transgender military recruits" Retrieved from http://www.cnn.com/2017/08/25/politics/trump-transgender-military/index.html
- Feldt, L. S. (1969). A test of the hypothesis that cronbach's alpha or kuder-richardson coefficient twenty is the same for two tests. *Psychometrika*, *34*(3), 363-373.
- Flores, A. R. (2015). Attitudes toward transgender rights: Perceived knowledge and secondary interpersonal contact. *Politics, Groups, and Identities*, *3*, 398-416.
- Franzini, L. R., & Casinelli, D. L. (1986). Health professionals' factual knowledge and changing attitudes toward transsexuals. *Social Science & Medicine*, 22, 535-539.
- Forscher, P. S., Lai, C. K., Axt, J.R., Ebersole, C. R., Herman, M., Devine, P.G. & Nosek, B. A. (2018). *A meta-analysis of change in implicit bias*. Manuscript submitted for publication.
- Gates, G. J. (2011). How many people are lesbian, gay, bisexual and transgender?. UCLA: The Williams Institute. Retrieved from: https://escholarship.org/uc/item/09h684x2
- Gawronski, B., & Bodenhausen, G. V. (2007). Unraveling the processes underlying evaluation: Attitudes from the perspective of the APE model. *Social Cognition*, 25(5), 687-717. doi: https://doi.org/10.1521/soco.2007.25.5.687
- Glick, P., & Fiske, S. T. (1996). The Ambivalent Sexism Inventory: Differentiating hostile and benevolent sexism. *Journal of Personality and Social Psychology*, 70(3), 491-512. doi: http://dx.doi.org/10.1037/0022-3514.70.3.491
- Govan, C. L., & Williams, K. D. (2004). Changing the affective valence of the stimulus items influences the IAT by re-defining the category labels. *Journal of Experimental Social Psychology*, 40(3), 357-365. doi: https://doi.org/10.1016/j.jesp.2003.07.002
- Grant, J. M., Mottet, L. A., Tanis, J., Harrison, J., Herman, J. L. & Keisling, M. (2011). Injustice at every turn: A report of the national transgender discrimination survey. Washington: National Center for Transgender Equality and National Gay and Lesbian Task Force.
- Greenwald, A. G., McGhee, D. E., & Schwartz, J. L. K. (1998). Measuring individual differences in implicit cognition: The implicit association test. *Journal of Personality and Social Psychology*, 74(6), 1464-1480. doi: http://dx.doi.org/10.1037/0022-3514.74.6.1464

- Greenwald, A. G., Nosek, B. A., & Banaji, M. R. (2003). Understanding and using the Implicit Association Test: I. An improved scoring algorithm. *Journal of Personality and Social Psychology*, 85(2), 197-216. doi: http://dx.doi.org/10.1037/0022-3514.85.2.197
- Greenwald, A. G., & Banaji, M. R. (1995). Implicit social cognition: attitudes, self-esteem, and stereotypes. *Psychological review*, *102*, 4-27. doi: http://dx.doi.org/10.1037/0033- 295X.102.1.4
- Grigoropoulos, I., & Kordoutis, P. (2015). Social Factors Affecting Antitransgender Sentiment in a Sample of Greek Undergraduate Students. *International Journal of Sexual Health*, 27(3), 276-285. doi: http://dx.doi.org/10.1080/19317611.2014.974792
- Halloran, L. (2015) Survey Shows Striking Increase in Americans Who Know and Support Transgender People. Retrieved from: https://www.hrc.org/blog/survey-shows-striking-increase-in-americans-who-know-and-support-transgende
- Haas, A. P., Rodgers, P. L., & Herman, J. L. (2014). Suicide attempts among transgender and gender non-conforming adults: Findings from the national transgender discrimination survey. Los Angeles: American Foundation for Suicide Prevention and Williams Institute. http://williamsinstitute.law.ucla.edu/wp-content/uploads/AFSP-Williams-Suicide-Report-Final.pdf. Retrieved 15 July 2018
- Hettinger, V. (2014). Reconceptualizing the role of essentialism in attitudes toward gays and lesbians: The intersection of gender and sexual orientation (Doctoral dissertation). Retrieved from http://scholarcommons.usf.edu/etd/5040/.
- Hill, D. B., & Willoughby, B. L. (2005). The development and validation of the genderism and transphobia scale. *Sex Roles*, *53*(7-8), 531-544. doi: 10.1007/s11199-005-7140-x
- Hofmann, W., Gschwendner, T., Castelli, L., & Schmitt, M. (2008). Implicit and explicit attitudes and interracial interaction: The moderating role of situationally available control resources. *Group Processes & Intergroup Relations*, 11(1), 69-87. doi: 10.1177/1368430207084847
- Jost, J. T., Banaji, M. R., & Nosek, B. A. (2004). A decade of system justification theory: Accumulated evidence of conscious and unconscious bolstering of the status quo. *Political Psychology*, 25(6), 881-919. doi: 10.1111/j.1467-9221.2004.00402.x
- Kanamori, Y., Cornelius-White, J. H., Pegors, T. K., Daniel, T., & Hulgus, J. (2017).

 Development and validation of the Transgender Attitudes and Beliefs Scale. *Archives of Sexual Behavior*, 46(5), 1503-1515. doi: ttps://doi.org/10.1007/s10508-016-0840-1
- King, M. E., Winter, S., & Webster, B. (2009). Contact reduces transprejudice: A study on attitudes towards transgenderism and transgender civil rights in Hong Kong. *International Journal of Sexual Health*, 21(1), 17-34.

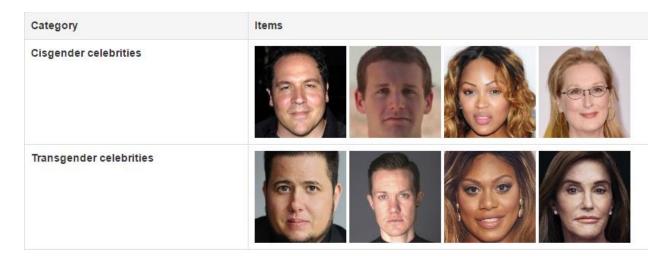
- Kline, R. B. (2005). *Principles and practice of structural equation modeling* (2nd ed.). New York, NY: Guilford Press.
- Kurdi, B., Seitchik, A.E., Axt, J.R., Carroll, T.J., Karapetyan, A., Kaushik, N., Tomezsko, D., Greenwald, A.G., & Banaji, M.R. (in press). Predicting intergroup discrimination using the Implicit Association Test: Systematic review, meta-analysis, and recommendations for future research. *American Psychologist*.
- Landén, M., & Innala, S. (2000). Attitudes toward transsexualism in a Swedish national survey. *Archives of Sexual Behavior*, 29, 375-388.
- Lax, J. R., & Phillips, J. H. (2009). Gay rights in the states: Public opinion and policy responsiveness. *American Political Science Review*, 103, 367-386.
- Nadal, K. L., Davidoff, K. C., Davis, L. S., & Wong, Y. (2014). Emotional, behavioral, and cognitive reactions to microaggressions: Transgender perspectives. *Psychology of Sexual Orientation and Gender Diversity, 1*(1), 72-81. doi: http://dx.doi.org/10.1037/sgd0000011
- Mao, J. M., Haupert, M. L., & Smith, E. R. (2018). How Gender Identity and Transgender Status Affect Perceptions of Attractiveness. *Social Psychological and Personality Science*. Advance online publication. doi: https://doi.org/10.1177/1948550618783716
- Nagoshi, J. L., Adams, K. A., Terrell, H. K., Hill, E. D., Brzuzy, S., & Nagoshi, C. T. (2008). Gender differences in correlates of homophobia and transphobia. *Sex Roles*, *59*(7-8), 521-531. doi: 10.1007/s11199-008-9458-7
- Nisley, M. (2011). Counseling professionals' attitudes toward transgender people and responses to transgender clients. Unpublished doctoral dissertation, Western Michigan University.
- Norton, A. T., & Herek, G. M. (2013). Heterosexuals' attitudes toward transgender people: Findings from a national probability sample of US adults. *Sex Roles*, 68(11-12), 738-753. doi: 10.1007/s11199-011-0110-6
- Nosek, B. A. (2005). Moderators of the relationship between implicit and explicit evaluation. *Journal of Experimental Psychology: General*, 134(4), 565-584. doi:10.1037/0096-3445.134.4.565
- Nosek, B. A., Banaji, M. R., & Greenwald, A. G. (2002). Harvesting implicit group attitudes and beliefs from a demonstration web site. *Group Dynamics: Theory, Research, and Practice*, 6(1), 101-115. doi: http://dx.doi.org/10.1037/1089-2699.6.1.101
- Nosek, B. A., Smyth, F. L., Hansen, J. J., Devos, T., Lindner, N. M., Ranganath, K. A., ... & Banaji, M. R. (2007). Pervasiveness and correlates of implicit attitudes and stereotypes. *European Review of Social Psychology*, *18*(1), 36-88. doi: https://doi.org/10.1080/10463280701489053

- Nosek, B. A., & Smyth, F. L. (2007). A multitrait-multimethod validation of the implicit association test. *Experimental Psychology*, *54*(1), 14-29. doi: https://doi.org/10.1027/1618-3169.54.1.14
- Oswald, F. L., Mitchell, G., Blanton, H., Jaccard, J., & Tetlock, P. E. (2013). Predicting ethnic and racial discrimination: A meta-analysis of IAT criterion studies. *Journal of Personality and Social Psychology*, 105(2), 171-192. doi: 10.1037/a0032734
- Payne, E., & Smith, M. (2014). The big freak out: Educator fear in response to the presence of transgender elementary school students. *Journal of Homosexuality*, 61, 399-418.
- Roberts, S. O., Ho, A. K., Rhodes, M., & Gelman, S. A. (2017). Making boundaries great again: Essentialism and support for boundary-enhancing initiatives. *Personality and Social Psychology Bulletin*, *43*(12), 1643-1658. doi: https://doi.org/10.1177/0146167217724801
- Rudman, L. A., Feinberg, J., & Fairchild, K. (2002). Minority members' implicit attitudes: Automatic ingroup bias as a function of group status. *Social Cognition*, 20(4), 294-320. doi: https://doi.org/10.1521/soco.20.4.294.19908
- Smiler, A. P., & Gelman, S. A. (2008). Determinants of gender essentialism in college students. *Sex Roles*, *58*(11-12), 864-874. doi: https://doi.org/10.1007/s11199-008-9402-x
- Soroka, S. N., & Wlezien, C. (2010). *Degrees of democracy: Politics, public opinion, and policy*. Cambridge University Press.
- Strong, K. L., & Folse, V. N. (2014). Assessing undergraduate nursing students' knowledge, attitudes, and cultural competence in caring for lesbian, gay, bisexual, and transgender patients. *Journal of Nursing Education*, *54*, 45-49.
- Tebbe, E. A., & Moradi, B. (2016). Suicide risk in trans populations: An application of minority stress theory. *Journal of Counseling Psychology*, 63(5), 520-533. doi: 10.1037/cou0000152
- Tompkins, T. L., Shields, C. N., Hillman, K. M., & White, K. (2015). Reducing stigma toward the transgender community: An evaluation of a humanizing and perspective-taking intervention. *Psychology of Sexual Orientation and Gender Diversity*, 2(1), 34-42. http://dx.doi.org/10.1037/sgd0000088
- Walch, S., Nagamake, S., Francisco, J., Stitt, R., & Shingler, K. (2012). The attitudes toward transgender individuals scale: Psychometric properties. *Archives of Sexual Behavior*, 41, 1283–1291.
- Wang-Jones, T. T. S., Alhassoon, O. M., Hattrup, K., Ferdman, B. M., & Lowman, R. L. (2017).

- Development of gender identity implicit association tests to assess attitudes toward transmen and transwomen. *Psychology of Sexual Orientation and Gender Diversity*, 4(2), 169-183. http://dx.doi.org/10.1037/sgd0000218
- Wang-Jones, T. T. S., Hauson, A. O., Ferdman, B. M., Hattrup, K., & Lowman, R. L. (2018). Comparing implicit and explicit attitudes of gay, straight, and non-monosexual groups toward transmen and transwomen. *International Journal of Transgenderism*, 19, 95-106.
- Westfall, J., & Yarkoni, T. (2016). Statistically controlling for confounding constructs is harder than you think. *PloS One*, *11*(3), e0152719. doi: https://doi.org/10.1371/journal.pone.0152719
- Westgate, E. C., Riskind, R. G., & Nosek, B. A. (2015). Implicit preferences for straight people over lesbian women and gay men weakened from 2006 to 2013. *Collabra*, *I*(1), Art. 1. doi: http://doi.org/10.1525/collabra.1
- Willoughby, B. L., Hill, D. B., Gonzalez, C. A., Lacorazza, A., Macapagal, R. A., Barton, M. E., & Doty, N. D. (2010). Who hates gender outlaws? A multisite and multinational evaluation of the Genderism and Transphobia Scale. *International Journal of Transgenderism*, 12(4), 254-271. doi: http://dx.doi.org/10.1080/15532739.2010.550821
- Worthen, M. G. (2013). An argument for separate analyses of attitudes toward lesbian, gay, bisexual men, bisexual women, MtF and FtM transgender individuals. *Sex Roles*, 68, 703-723.
- Van Kesteren, P. J., Gooren, L. J., & Megens, J. A. (1996). An epidemiological and demographic study of transsexuals in the Netherlands. *Archives of Sexual Behavior*, 25(6), 589-600. doi: https://doi.org/10.1007/BF02437841.

Appendix A

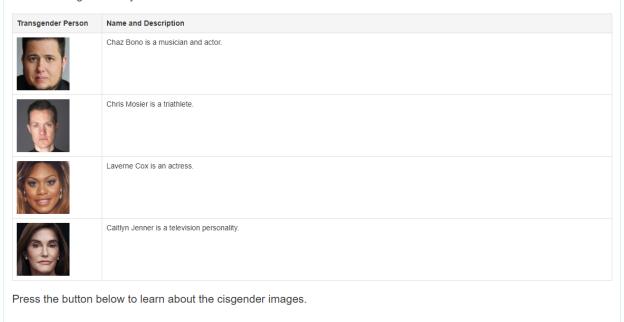
Transgender and cisgender celebrities used as stimuli in the image-based transgender IAT



Background information provided for transgender celebrity stimuli.

In this categorization task, you will sort images of both transgender and cisgender people. These are images of real people, some of whom you may know. To further familiarize yourself with these images, we provided a short description of each. This page contains the transgender images and the next page contains the cisgender images.

"Cisgender" refers to people who feel there is a match between the sex they were assigned at birth and the gender they feel themselves to be. "Transgender" refers to people who feel there is a mismatch between the sex they were assigned at birth and the gender they feel themselves to be.



Appendix B

Transgender policy-related items used in Studies 1-2, Study S1.

All responses made on a 1=Strongly Disagree to 7=Strongly Agree scale. All items presented in a randomized order. Aggregate score calculated by averaging all responses.

- 1. Transgender people should be able to use the bathroom of the gender they most closely identify with.
- 2. Transgender people should be able to easily obtain new official documents (driver's license, passports, etc.) after deciding to transition.
- 3. Transgender people working in offices with dress codes should be able to dress as the gender they most closely identify with.
- 4. Transgender people should be able to adopt children.
- 5. Health insurance should cover services needed by transgender people (hormones, surgery, etc.).

Appendix C

Outcome variables used in Study 3.

Policy Support

All responses made on a 1=Strongly Disagree to 7=Strongly Agree scale. Presentation of prompts was randomized, but order of items within prompts was fixed. Aggregate score calculated by averaging all responses. R = Reverse-scored item.

<u>Prompt 2:</u> North Carolina's General Assembly recently passed a law that directed all public schools, college campuses, and government agencies to require that every multiple-occupancy bathroom or changing facility (e.g., school restroom, locker room, changing room, or shower room) be used only by people based on their biological sex (i.e., the physical condition of being male or female, which is stated on a person's birth certificate). This law requires that transgender people use the bathroom that corresponds to the gender on their birth certificate.

<u>Prompt 1, Item 1</u>: I support this law. *R*

<u>Prompt 1, Item 2</u>: Every state should adopt a law like this. *R*

<u>Prompt 1, Item 3</u>: It is wrong for people to use a bathroom that doesn't correspond with their biological sex. *R*

<u>Prompt 1, Item 4</u>: Transgender people should be allowed to use any bathroom they feel comfortable with.

<u>Prompt 2:</u> The University of North Carolina's LGBTQ Task Force supports, provides, and fully funds counseling services that help transgender people understand their gender-related experiences and feel secure in their gender identity.

<u>Prompt 2, Item 1</u>: I support the mission of this Task Force.

<u>Prompt 2, Item 2</u>: Every university should have a Task Force like this.

<u>Prompt 2, Item 3</u>: It is wrong for university counselors to provide services that help transgender people. *R*

<u>Prompt 2, Item 4</u>: Government agencies should fund counseling services that promote the transgender community.

<u>Prompt 3:</u> The United States Department of Defense (DoD) recently announced a new policy stating that transgender people are allowed to serve openly in the United States military, and cannot be discharged solely for identifying as transgender. Current military personnel may transition to their preferred gender with the support of a military medical provider. After transitioning, military personnel must use berthing, bathroom, and shower facilities that correspond with their preferred gender, and meet their preferred gender's physical fitness standards for the military.

Prompt 3, Item 1: It is wrong for transgender people to serve in the military. *R*Prompt 3, Item 2: I support this policy.

<u>Prompt 3, Item 3</u>: Every country's military should have a policy like this.

<u>Prompt 3, Item 4</u>: Transgender people should be allowed to serve in the military as their preferred gender.

Prompt 4: Illinois recently banned 'trans panic' as a legal defense in assault, manslaughter, and murder cases. Under the old law, defendants could argue that they engaged in sexual relations while unaware of the victim's gender identity, and that this later discovery induced a state of temporary insanity that made them legally not accountable for their actions. Under the new ban, defendants are no longer allowed to use the discovery of a sexual partner's undisclosed gender identity as a legal defense.

Prompt 4, Item 1: I support this legal ban.

<u>Prompt 4, Item 2</u>: Every state should ban legal defenses like this.

<u>Prompt 4, Item 3</u>: It is wrong for transgender people to have sexual relations without disclosing their gender identity. *R*

<u>Prompt 4, Item 4</u>: People should be allowed to use the discovery of a sexual partner's undisclosed gender identity as a legal defense for assault, manslaughter, or murder. *R*

Transgender Relationship Interest

All responses made on a 0=No, 1= Yes scale. Items were presented in a randomized order. Aggregate score calculated by summing all five responses.

- 1. I am currently dating, or have dated a transgender person in the past.
- 2. I would be open to a romantic relationship with a transgender person.
- 3. I would go on a date with a transgender person.
- 4. I would be willing to engage in a sexual act with a transgender person.
- 5. I would be willing to marry a transgender person.

Transgender Contact

All responses made on a 0=No, 1= Yes scale. Items were presented in a randomized order. Aggregate score calculated by summing all four responses.

- 1. Do you have a family member who is transgender?
- 2. Do you have a friend who is transgender?
- 3. Do you have friendly interactions with transgender people on a regular basis?
- 4. Have you ever met a transgender person?

Transgender Attitude and Belief Scale (TABS; Kanamori et al., 2017)

All responses made on a 1=Strongly Disagree to 5=Strongly Agree scale. Items were presented in a randomized order. Aggregate score calculated by averaging all responses. R = Reverse-scored item.

- 1. I would feel comfortable if my next-door neighbor was transgender.
- I would find it highly objectionable to see a transgender person being teased or mistreated.
- 3. Whether a person is male or female depends strictly on their external sex-parts. R
- 4. Although most of humanity is male or female, there are also identities in between.
- 5. I would be comfortable being in a group of transgender individuals.
- 6. A person who is not sure about being male or female is mentally ill. R
- 7. I would be upset if someone I'd known for a long time revealed that they used to be another gender. *R*
- 8. If I knew someone was transgender, I would tend to avoid that person. R
- 9. If I knew someone was transgender, I would still be open to forming a friendship with that person.
- I would be comfortable working for a company that welcomes transgender individuals.
- 11. All adults should identify as either male or female. *R*
- 12. Transgender individuals are valuable human beings regardless of how I feel about transgenderism.
- 13. A child born with ambiguous sex-parts should be assigned to be either male or female. *R*

- 14. A person does not have to be clearly male or female to be normal and healthy.
- 15. Humanity is only male or female; there is nothing in between. R
- 16. If a transgender person asked to be my housemate, I would want to decline. R
- 17. If you are born male, nothing you do will change that. *R*
- 18. I would feel comfortable having a transgender person into my home for a meal.
- 19. If my child brought home a transgender friend, I would be comfortable having that person into my home.
- 20. I would feel uncomfortable working closely with a transgender person in my workplace. *R*
- 21. Whether a person is male or female depends upon whether they feel male or female.
- 22. Transgender individuals should have the same access to housing as any other person
- 23. If a transgender person identifies as female, she should have the right to marry a man.
- 24. I would be uncomfortable if my boss was transgender. R
- 25. If someone I knew revealed to me that they were transgender, I would probably no longer be as close to that person. *R*
- 26. Transgender individuals should be treated with the same respect and dignity as any other person.
- 27. Transgender individuals are human beings with their own struggles, just like the rest of us.
- 28. I would feel uncomfortable finding out that I was alone with a transgender person. R
- 29. If I found out my doctor was transgender, I would want to seek another doctor. R

Transgender Misconceptions

All responses made on a 1=Strongly Disagree to 5=Strongly Agree scale. Items were presented in a randomized order. Aggregate score calculated by averaging all responses.

- 1. Transgender people are trying to trick others.
- 2. Transgender people are trying to hide their gender from others for personal gain.
- 3. Transgender people are confused about their sexuality.
- 4. Transgender people are secretly lesbian, gay, or bisexual.
- 5. Transgender people are trapped in the wrong body.
- All transgender people must medically transition through hormone therapy or surgery.
- 7. Transgender people are confused about gender.
- 8. Transgender people who identify as male or female are not "real" men or women.
- 9. Sex-reassignment surgery is what makes a person transgender.
- 10. Wanting to wear clothes typical of the opposite sex makes a person transgender.
- 11. Cross-dressers are transgender.
- 12. Drag queens (and drag kings) are transgender.
- 13. Transgender people are mentally ill.
- 14. Transgender people can be "fixed" through therapy.
- 15. Transgender people are unstable or flaky.
- 16. Transgender people have weak morals.
- 17. Transgender people are a danger to children.
- 18. Transgender people are hypersexual.
- 19. Most transgender people are sex workers.

20. Most transgender people are HIV+.

Gender Essentialism (Hettinger, 2014)

All responses made on a 1=Strongly Disagree to 7=Strongly Agree scale. Items were presented in a randomized order. Aggregate score calculated by averaging all responses.

- 1. Personality differences between men and women cannot be changed, because they are caused by biological factors such as genes and hormones.
- 2. Just knowing whether someone is male or female can tell you a lot about that person.
- 3. Masculinity and femininity are mutually exclusive categories, and each person either belongs to one or the other.
- 4. Under the surface, people are essentially very similar to others of their own gender.
- 5. Masculinity and femininity are concepts that have endured in basically the same form over time and across cultures.

Ambivalent Sexism (Glick & Fiske, 1996)

All responses made on a 1=Strongly disagree to 6=Agree strongly scale. Items were presented in a randomized order. Aggregate score calculated by averaging all responses. B= Benevolent Sexism item, H= Hostile Sexism item. R = Reverse-scored item.

- 1. No matter how accomplished he is, a man is not truly complete as a person unless he has the love of a woman. *B*
- 2. Many women are actually seeking special favors, such as hiring policies that favor them over men, under the guise of asking for "equality.' *H*
- 3. In a disaster, women ought not necessarily to be rescued before men. B,R
- 4. Most women interpret innocent remarks or acts as being sexist. H
- 5. Women are too easily offended. *H*

- 6. People are often truly happy in life without being romantically involved with a member of the other sex. *B*,*R*
- 7. Feminists are not seeking for women to have more power than men. H,R
- 8. Many women have a quality of purity that few men possess. B
- 9. Women should be cherished and protected by men. B
- 10. Most women fail to appreciate fully all that men do for them. H
- 11. Women seek to gain power by getting control over men. H
- 12. Every man ought to have a woman whom he adores. B
- 13. Men are complete without women. *B*,*R*
- 14. Women exaggerate problems they have at work. *H*
- 15. Once a woman gets a man to commit to her, she usually tries to put him on a tight leash. *H*
- 16. When women lose to men in a fair competition, they typically complain about being discriminated against. *H*
- 17. A good woman should be set on a pedestal by her man. B
- 18. There are actually very few women who get a kick out of teasing men by seeming sexually available and then refusing male advances. *H*,*R*
- 19. Women, compared to men, tend to have a superior moral sensibility. B
- 20. Men should be willing to sacrifice their own well-being in order to provide financially for the women in their lives. *B*
- 21. Feminists are making entirely reasonable demands of men. *H*,*R*
- 22. Women, as compared to men, tend to have a more refined sense of culture and good taste. *B*